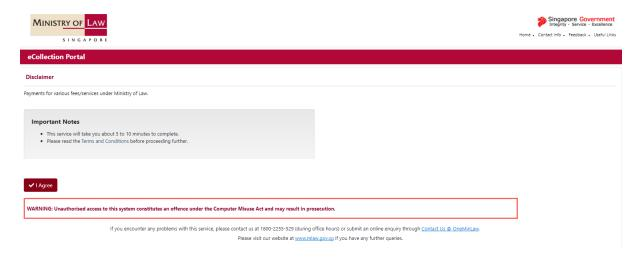
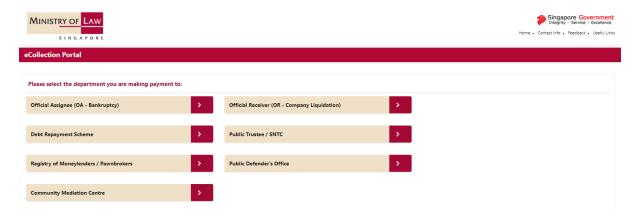
USER GUIDE E-COLLECTION PORTAL GUIDE - PTO - TRANSFER OF SHARES OR MOTOR VEHICLE

Step 1:

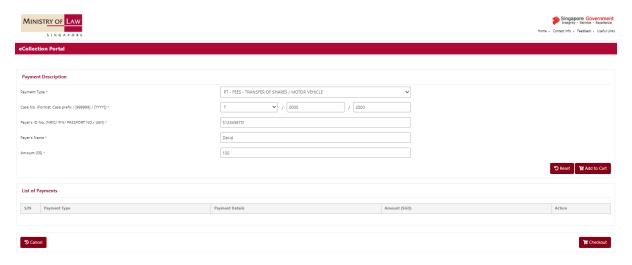
Visit our E-payment at: https://go.gov.sg/paypto and select "I AGREE" after reading the Terms and Conditions:



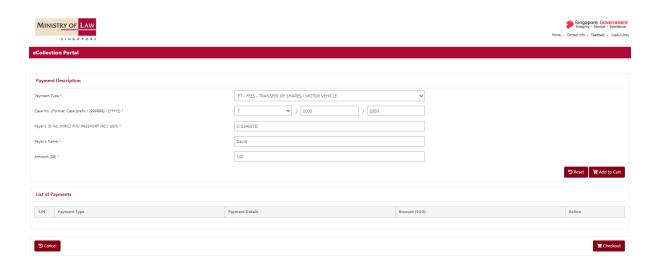
Step 2: Select "Public Trustee/ SNTC".



Step 3: Select Payment Type – "PT – FEES – TRANSFER OF SHARES/ MOTOR VEHICLE" and enter the Case No., Payer ID No., Payer's Name and Amount.



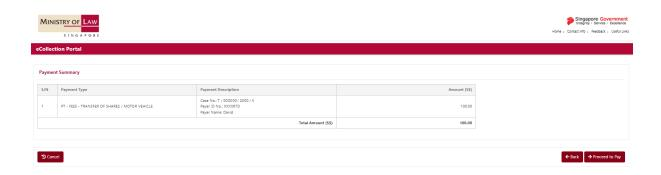
Step 4: Click on "Add to Cart".



Step 5: Confirm that the information is correct, click "Checkout". If you wish to amend any information, click "Edit".



Step 6: Confirm that the information is correct, click "Proceed to Pay".



Step 7: Enter the payer's email address and follow the instructions on the screen based on the selected payment modes.

Note: If the payer does not have an email address, he / she can provide a third party's email address.

